

# ■ PARTITION SYSTEMS

### CORPORATE LOW DEMOUNTABLE GLASS WALLS

Proudly Canadian for over 50 years



As your business grows and changes, your workspace needs to evolve along with it. Partition Systems has been helping businesses adapt to their changing organizational needs since 1970. Corporate Low demountable glass walls stands at the forefront of contemporary workspace design, merging sleek doors and glazing trends with its unique approach. This product distinguishes itself with a slender aluminum profile and butt-joint glazing, ensuring seamless panel connections for a clean, uninterrupted aesthetic.



## CORPORATE LOW

Corporate Low demountable glass walls are factory fabricated with site assembled components—reducing downtime, cost, and mess. Units can stand freely or integrate with the existing architecture. Butt-joint glazing, ensures a seamless connection between panels for a clean, uninterrupted look.

#### Features

•

Low profile design

Custom sizes with vertical and horizontal mullions available.

- Two-,three-, and four-way connections available
- Single trade install
- Fully reconfigurable unitized and continuous butt-jointed design
- Mounting furniture is not possible on Corporate Low glass panels
- Sector Electrical and data units not possible on Corporate Low glass panels
- Frameless butt-jointed glass in 8 mm, 10 mm, and 12 mm
- Single glass panels deliver a sound transmission class (STC) between 31 and 36
  - Door options include sliding, hinged, single, double, framed, frameless, and solid doors
  - Canadian made and manufactured
- Can contribute to LEED credits
  - 10 year warranty



Corporate Low is a versatile glazing system that blends well with solid painted demising walls and bulkheads.



Featured: Corporate Low demountable glazing in powder coated white finish complete with locking Vision swing doors





Black

White





Clear Anodized

Brown


#### **Flexible Options**

Choose between a variety of colours and custom finishes that fit the look of your organization. Clear anodized frames come standard, or choose powder coated frames from a selection of custom colours.



#### **Precision Meets Elegance**

What sets Corporate Low apart is its emphasis on butt-joint glazing, ensuring a seamless connection between panels for a clean, uninterrupted look. This not only enhances the visual appeal of the space but also maximizes natural light, fostering a bright and vibrant work environment. Elevate your office aesthetics and functionality with Corporate Low—where precision meets elegance in the evolution of modern office spaces.







Blend Corporate Low glass fronts with solid Executive demountable walls to create a customized space to suit your needs. 7

#### **Doors to Match**

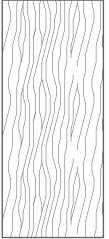
Custom door options are also available in a variety of styles, including hinged, and sliding barn doors. Doors are available with aluminum framing or in solid core wood and can be finished to complement the surrounding walls in paint, laminate, or wood veneer. See page 9 for examples of our Vision door options.



#### VISION DOOR OPTIONS



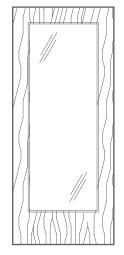
Aluminum narrow framed glass door




Solid wood door



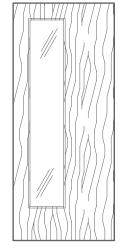
Aluminum wide framed glass door



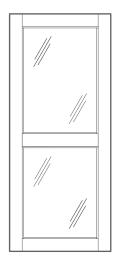
Wood door with full lite



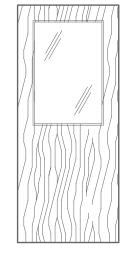
Aluminum narrow framed split lite door



Wood door with half lite



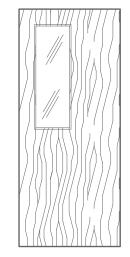
Aluminum wide framed split lite door



Wood door with partition lite



Frameless glass door (sliding door only)



Wood door with half partition lite



# PARTITION SYSTEMS

For more information, contact your local dealer or Partition Systems at 1-800-567-2454